

students

(Fall 2024 Enrollment Count)

IOWA PUBLIC SCHOOLS TODAY

The commitment lowans make to provide a high-quality public education to lowa young people is an enormous undertaking.

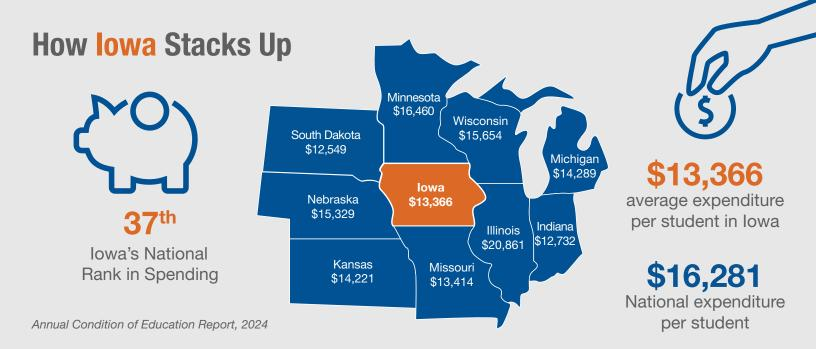
Iowa Public Schools: By the Numbers

About 1 in 6 lowans is part of our public schools daily as a student or staff member.



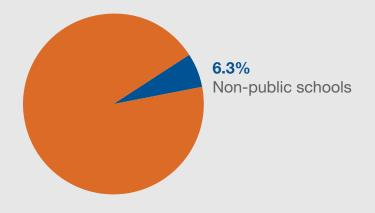
*Not all school employees are full time; represents 77,465 full-time equivalent (FTE) positions.

Iowa Department of Education, Basic Educational Data Survey (BEDS), 2024–25 staff file, and IASB calculations



Iowa Public Schools Serve

94% of students enrolled in school



Annual Condition of Education Report, 2024

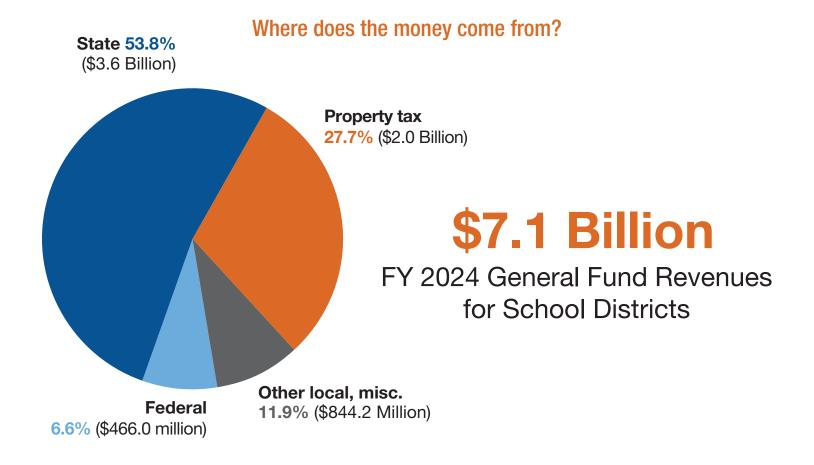
K-12 Snapshot: Public Schools Student Enrollment

	2023-24	2000-01
Student Enrollment	483,699	494,291
Minority	28.5% 136,584 students	9.7% 48,391 students
Economically Disadvantaged (Lunch Assistance)	41.8% 478,692 students	26.7% 131,577 students
Special Education	13.0% 62,709 students	12.8% 63,392 students
English Learners	5.6%	2.3%

Public School Employees Snapshot: 2023–24

	Teachers	Principals	Superintendents
Number	37,982	1,168	262 for 325 districts
Average Age	40.8 years	46.0 years	51.0 years
Percent Female	76.5%	46.6%	14.9%
Percent Minority	3.3%	4.6%	2.7%
Average Total Experience	13.5 years	19.0 years	22.3 years
Advanced Degree	37.7%	77.1%	42.9%
Average Regular Salary	\$64,339	\$116,786	\$175,825
Enrollment Category Average Salary Range (300–7,500+ Students)	\$53,281– \$69,240	\$93,313- \$132,338	\$145,356– \$254,078

A Closer Look: Iowa Public School Funding



How is it spent?

